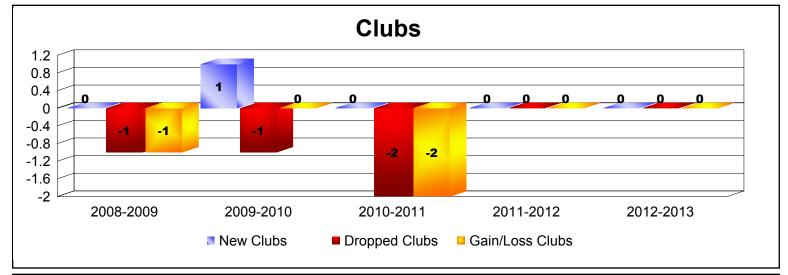
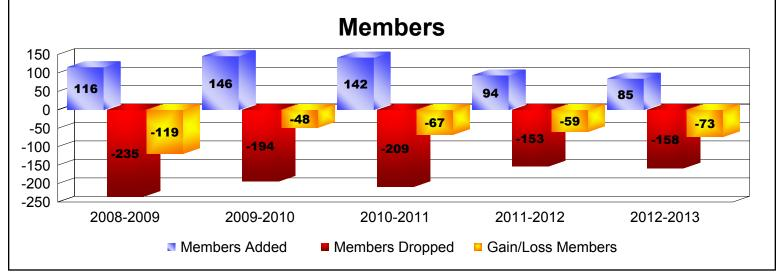
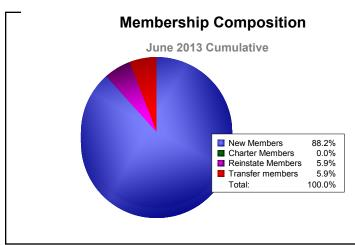
District 24 C

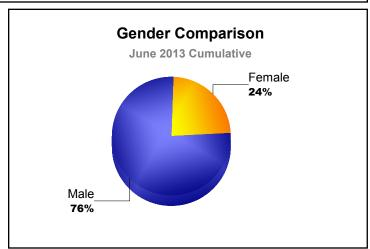
As of June 2013 Cumulative

Year	New Clubs	Dropped Clubs	Gain/ Loss Clubs	New Members	Charter Members	Reinstate Members	Transfer Members	Total Member Added	Total Members Dropped	Gain/ Loss Members
2008-2009	0	-1	-1	109	0	6	1	116	-235	-119
2009-2010	1	-1	0	86	43	7	10	146	-194	-48
2010-2011	0	-2	-2	122	0	1	19	142	-209	-67
2011-2012	0	0	0	91	0	1	2	94	-153	-59
2012-2013	0	0	0	75	0	5	5	85	-158	-73
Average	0	-1	-1	97	9	4	7	117	-190	-73









MBR0065 Page 1 of 1 9/12/2013 11:18:34AM